Privacy & Security





There is no sound through your computer. You must dial-in on the telephone in order to hear the sound.

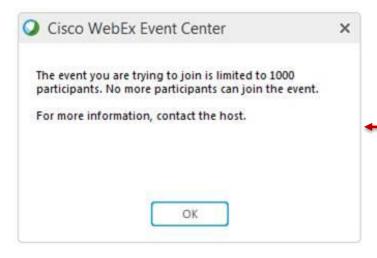
Time: 10:00am - 11:30am

Dial-In Number: 1-855-897-5763

Conference ID: 6885365

TODAY'S WEBINAR





If you see this message when logging into the webinar...

Bacheldor, Erin (HEALTH) RE: 2018 Spring Training Recertification Overflow Reminder | Privacy & Security 2018 Recertification Training
Privacy & Security Dear Assistor If you previously registered for this webinar via The call-in information remains the same for each option The audio lines will be open for everyone and there is no limit to calling in to listen Call-in information: Dial in: 1-855-897-5763 Conference ID: 6885365 Please note, all Assistors who are certified on NY State of Health are required to recertify annually Thank you for all that you do to help New Yorkers shop, compare and enroll in health insurance coverage through NY State of Health Please find this email:
Subject Line: 2018 Spring
Training Recertification
Overflow Reminder I Privacy
& Security
and click on the second link
in order to log in.

TODAY'S WEBINAR



- There are two webinars running at the same time. If the 1st has reached 'Capacity' log into the 2nd [see email instructions].
- There is no sound through your computer. If you can't hear me right now You MUST dial in via the telephone [1-855-897-5763].
- Questions can be submitted at any time, using the Q&A function on your WebEx control panel; We will also pause to answer live questions.
- A recording of the webinar, the Q & A, and any printable materials will be available online and emailed to all registrants.

There is no sound through your computer. You must dial-in on the telephone in order to hear the sound.

Time: 10:00am - 11:30am Dial-In Number: 1-855-897-5763

Conference ID: 6885365

FEEDBACK FROM OUR LAST WEBINAR, "WHAT'S COMING"



Here's what you said:

- More than 95% said that the webinar increased your knowledge of the various subject areas.
- More than 96% said that the webinar would allow you to better assist your consumers.

- "So far all webinars have been helpful and informative to help me assist members."
- "Very motivated presenters, lively voices keep your attention!"

PRESENTERS



Welcome

Gabrielle Armenia Bureau Director of Child Health Plus Policy &

Exchange Consumer Assistance

Speakers

Kelly Lamendola Associate Counsel, Office of Marketplace

Counsel

Norman Massry Information Security Officer, NY State of Health

Marketplace Information Privacy and Security



Marketplace Assistors are required by law, and by agreement with the Department of Health, to protect Personally Identifiable Information (PII) and Protected Health Information (PHI).

This training will cover:

- Definition of PII
- HIPAA and the definition of PHI
- Limits on the Use of PII and PHI
- Requirements for Safeguarding PII and PHI
- Review of Best Practices

What is PII?



PII is Personally Identifiable Information. PII is information that can be used to distinguish a person's identity, such as a person's name, address, telephone number, social security number or date of birth, when standing alone or when combined.

- Name
- Address
- Telephone number
- SSN
- Date of Birth
- E-Mail address
- Driver's license number
- Passport number





Use of PII

- The Marketplace uses PII provided by applicants to process eligibility determinations for health insurance programs and QHPs.
- The Marketplace is subject to specific privacy and security standards for the collection, use and disclosure of PII under the federal Marketplace regulations (45 CFR 155.260).
- PII may <u>only</u> be used for eligibility and enrollment purposes. It may not be re-disclosed or shared for other purposes.
- PII may not be shared with other government agencies, except as permitted by law.

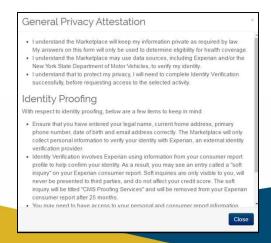


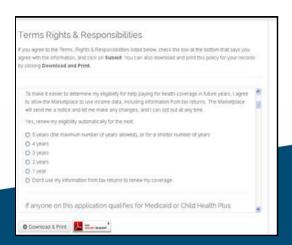
Authorization and Consent

The Marketplace privacy and security regulations require "Openness and Transparency" regarding policies, procedures and technologies that directly affect consumers and their personal information.

Assistors should answer consumer's questions about the need for identity proofing to protect privacy; and the need to collect PII to determine eligibility for coverage.

In addition, it is important that consumers review the general privacy attestation and the Terms Rights and Responsibilities.







Poll Question #1

Emily has been working as an Assistor for a few months. Her best friend asks her how work is going and she describes certain applications and client meetings, but does not repeat the names of the individual consumers.

Is this appropriate?

A. Yes

B. No

Health Insurance Portability and Accountability Act



- HIPAA is a federal law passed in 1996 and amended by another federal law, passed in 2013, called HITECH.
- The actual rules are contained in federal regulations that have since been in effect since 2003 (45 CFR Parts 160 and 164).
- Significant amendments to HIPAA went into effect in 2013, strengthening privacy and security provisions.



HIPAA: Covered Entities



HIPAA applies to certain types of organizations, called "Covered Entities."

Covered Entities Include:

- Health Care Providers, such as physicians and hospitals
- Health Insurance Plans, such as Medicaid and Insurance Companies
- Health Care Clearinghouses, which refers to companies that assist with claims processing or billing

The Marketplace is a Covered Entity (specifically, a "Covered Program") of the New York State Department of Health

Protected Health Information



Under HIPAA, PII combined with "Health Information" (information about a person's health care, including payment for health care) is "Protected Health Information" or "PHI."

PII + "Health Information" = PHI

An individual consumer's enrollment in a health plan is PHI.



Business Associates



Many Assistors are "Business Associates" of the Marketplace under HIPAA, which means that they receive or transmit PHI on behalf of a Covered Entity (the Marketplace).

Business Associates have a Business Associate Agreement or BAA with the Marketplace.

The HIPAA amendments that went into effect in 2013 included important changes for Business Associates. The federal Office of Civil Rights in the Department of Health and Human Services can take enforcement action directly against Business Associates for breaches of security or privacy.

HIPAA: Privacy and Security



HIPAA includes a Privacy Rule and a Security Rule that requires Covered Entities <u>and</u> Business Associates to use operational, administrative, technical and physical safeguards to prevent unauthorized access, use or disclosure of PHI.



Whether a consumer participates in the Medicaid program or any other health insurance program is PHI that may only be used for Marketplace program purposes.



Assistors may only use PHI for Marketplace program purposes. It may not be re-disclosed or shared.

Medicaid Confidential Data and Unemployment Information



- In addition to HIPAA, individually identifiable Medicaid Confidential Data is also protected by Federal and State Laws.
- An individual's application for or receipt of
 Unemployment Insurance (UI) benefits is confidential information protected under Federal and State Laws.
- HIPAA adds to these protections, it does not replace them.





- Only Assistor staff who need access to PII / PHI to perform their assigned job responsibilities may have access (also known as "need to know").
- Access to PII / PHI must limited to what is minimally necessary for staff to do their jobs (also known as "minimum necessary").

Unless a staff person has an assigned job responsibility, he or she should **not** have access to PII or PHI.

Poll Question # 2



A government agency other than the NYSDOH contacts you because they are working with a family in need. The agency can provide identifying information for the household, including names, dates of birth and social security numbers. They require updated information on employment and income. The appropriate response is:

- a) Contact the consumer to alert them of the request and to obtain consent.
- b) Contact your organization's senior manager or legal department.
- c) After confirming that the representative is from the government agency, provide only the specific information requested (minimum necessary) in paper format.

After contacting your legal department, please report that you received an inquiry to us at the Department of Health.

HIPAA: Security Rule



- Assistors must take steps to prevent unauthorized access to PHI.
 - Be aware of your surroundings while handling or discussing PII or PHI
 - Use screen protectors if needed

 Laptops used by Assistors to collect and transmit PII and PHI must be encrypted.

HIPAA: Security Rule



What is Disk Encryption?

- Encryption converts data into an unreadable format. In order to convert it back to an intelligible format, it needs to be unlocked with the secret key.
- Encryption refers to whole-disk encryption, which requires an Assistor Organization to use software, such as Bitlocker, to encrypt the hard drive of the laptops that it provides to individual Assistors.
- If an encrypted laptop is lost or stolen, the data on the hard drive is unreadable.
- It is important to check with your supervisor to be sure that any laptop that has been given to you to provide Marketplace enrollment assistance is encrypted.

Security Basics



Protect your laptop and/or workstation

- 1. Protect your User IDs and your passwords.
 - Change them frequently
 - Do not post where they are visible to others
- 2. Never let anyone else use your User ID and Password.
- Use up to date anti-virus software and keep operating systems updated and patched with the latest security updates.
- 4. Always lock your computer when you leave your desk so that PII/PHI are not visible on the screen or accessible.
- 5. Secure any paper PII/PHI. Never place PII/PHI in a standard recycling bin or trash can.
- 6. Shred PII/PHI when finished with it, or store securely.





You discover that your work laptop has been stolen out of your car. The car was in a public parking lot. What is the first action you should take?

- 1) Contact your employer (assistor organization) to report the theft.
- 2) Contact the police and file a police report.
- 3) Contact the Marketplace directly.

Security Basics Public Location



Problem	Corrective Action
Shoulder Surfers	Choose a space within your public location that is least subject to your computer screen being viewed by others.
Eavesdroppers	Encourage consumers to be aware, and speak quietly when providing information.
Non-reading Consumers or Interpreters	Set the tone; let them know that it may be beneficial to move to a secure location, or explain that you will be speaking quietly when reviewing PHI/PII.
PHI/PII Disposal	Encourage consumers to take responsibility for their own documents, and dispose of them in a non-public location.

Marketplace Information Security ystateof



- Never save or copy PII and PHI to mobile devices, such as flash drives or portable disk drives.
- Never photograph consumer documents for the purpose of uploading to an account.
- PII and PHI must not be stored on a laptop or PC.
 - The next three slides provide instructions on how to securely open a consumer's notice and how to delete it from your computer if needed.

Marketplace Information Security (

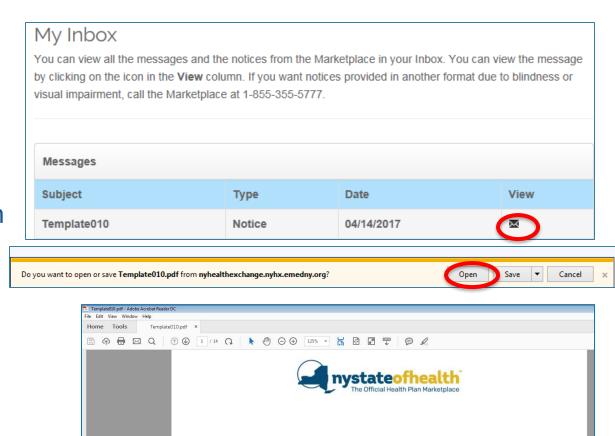


April 14, 2017

Account ID: AC0000050877

Viewing Notices: **Internet Explorer**

Be sure to click on "Open" and not "Save" in order to avoid a copy of the document automatically saving to your computer.



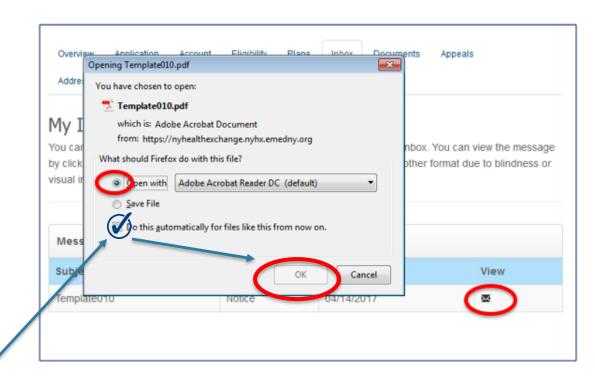
Erin Bacheldor 1 Commerce Plaza Albany, NY 12205

Marketplace Information Security (



Viewing Notices: Mozilla Firefox

- Be sure to click on "Open with" and not "Save File" in order to avoid a copy of the document automatically saving to your computer.
- You may also check the box for "Do this automatically from now on" and "OK"

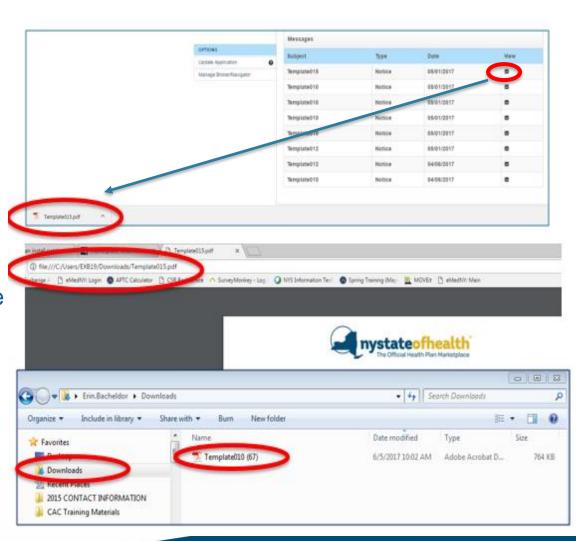


Marketplace Information Security



Viewing Notices: Google Chrome

- When you click on the notice, it automatically creates a PDF which you must click on in order to view.
- When viewing the PDF, you can see the file path where the document has been saved on your computer.
- Follow this file path (usually a Temp file, or a Download file) to delete it.



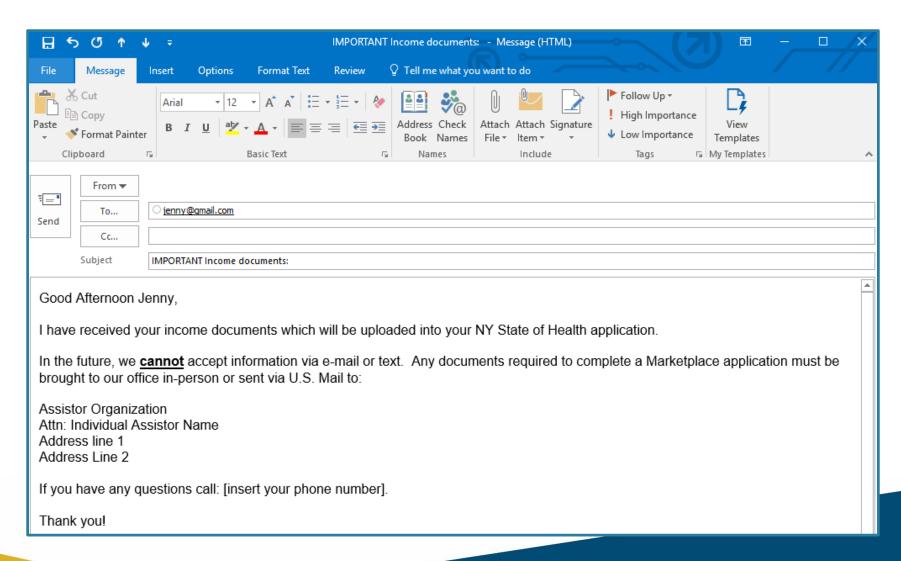
Marketplace E-mail Restrictions



- Assistors must NOT send PII and/or PHI via e-mail.
- Assistors must instruct consumers not to send PII or PHI to the Assistor organization via e-mail or text. Consumers should never text photos of documents.
- If an Assistor receives unsolicited PII from a consumer, they should send the consumer a reply letting them know that in the future, the consumer must:
 - mail their document to the Assistor; or
 - deliver their document to the Assistor agency in-person in a sealed envelope.

Marketplace E-mail Restrictions





Encrypted E-mail



In limited, <u>time-sensitive</u> circumstances, an Assistor may use **encrypted** e-mail to send PII or PHI as an encrypted attachment to specific DOH staff members with a need to know.

- PII and PHI must NEVER be sent in the body of an email.
- Assistors may send encrypted attachments in an e-mail, encrypting Microsoft Office (e.g. Word) attachments by password protecting, or using "Winzip" or "7Zip."
- Passwords or "keys" to the encrypted file must be sent in a separate e-mail.
- To encrypt using Word, Excel or PowerPoint file click File
 Info > Protect Document > Encrypt with Password.

Assistors and PII



- Assistors must not keep copies of consumer documents, such as copies of passports.
 - If the consumer can't finish the appointment, he or she should take their documents with them until they can re-schedule.
- Documents containing PII must be provided to the Assistor in-person or by regular mail.
 - For example: if following an in-person appointment, a consumer needs to provide additional copies of paystubs, the consumer may hand-deliver or mail the documents to the Assistor in a sealed envelope, clearly marked with the Assistor's name and organization (including client name and AC number). Assistor organizations may provide self-addressed labels for this purpose.

Assistors and PII Cont'd



- Assistors may maintain the names and telephone numbers of clients to make individual appointments and follow-up as needed regarding Marketplace coverage.
- Other client information must be stored in the Assistor dashboard.
 It may not be stored in other systems, such as Outlook.
- Contact information for clients must not be used for any other program purpose. Its use is limited to Marketplace enrollment assistance.

Faxing Documents to the Marketplace



Any Fax sent to the Marketplace must have a cover sheet that is clearly labeled with name and account number (ACXXXXXXXXXXX).

Each fax must contain documents for one (1) account holder only.

For Example: If an Assistor has two separate clients and needs to fax a one page document to the Marketplace for each client, the Assistor must prepare two (2) separate faxes with separate cover sheets.

Faxing Documents to the Marketplace

- 1. Complete cover page for Mario
- 2. Send the fax with his cover sheet and his documents
- 3. Receive fax confirmation.





New York State of Health (NYSOH) Fax to: 518-560-5102

Identity Proofing Only

TO: NYSOH Identity Proofing	FROM (NAVIGATOR/CAC NAME):
CLIENT ACCOUNT #: AC0000000001	TOTAL # OF PAGES:
NAVIGATOR/CAC PHONE #:	DATE OF FAX:
AGENCY NAME:	RE: ID PROOFING

One cover sheet should be completed for each account.

Remember to write the primary account holder's NYSOH Account Number on <u>each</u> page of the fax.

Submission of incorrect or incomplete documents may cause a delay in processing.

The contents of this facsimile and any attachments are confidential and are intended solely for addressee. The information may also be legally privileged. This transmission is sent in frust, for the scie purpose of delivery to the intended recipient. If you have received this transmission in error, any use, reproduction or dissemination of this transmission is strictly prohibited. If you are not the intended recipient, please immediately notify the sender.



- 1. Complete cover page for Princess
- Send the fax with her cover sheet and her documents
- 3. Receive fax confirmation.





New York State of Health (NYSOH)
Fax to: 518-560-5102

Identity Proofing Only

TO: NYSOH Identity Proofing	FROM (NAVIGATOR/CAC NAME):		
CLIENT ACCOUNT#: ACOOOOOOOOO DTAL # OF PAGES:			
NAVIGATOR/CAC PHONE #:	DATE OF FAX:		
AGENCY NAME:	RE: ID PROOFING		

One cover sheet should be completed for each account.

Remember to write the primary account holder's NYSOH Account Number on <u>each</u> page of the fax.

Submission of incorrect or incomplete documents may cause a delay in processing.

The contents of this facisimile and any attachments are confidential and are intended solely for addressee. The information may also be legally privileged. This transmission is sent in trust, for the sole purpose of delivery to the intended recipient. If you have received this transmission in error, any use, reproduction or dissemination of this transmission is critical violation and it is used to the intended recipient transmission is critical violation and it was used to the intended recipient please immediately notify the sender

Uploading Documents to the Marketplace





- Consumer documents that contain PII (i.e. paystubs or immigration documents) must be uploaded one document at a time.
 - For example: If one consumer has provided six separate documents related to her application, the Assistor should upload each document individually.
- Before uploading **each** document an Assistor must check at least three (3) different elements of PII in the document against the account, to verify that the document matches the account.
 - For example: Before uploading paystub copies, the Assistor should verify that the name and the address and the last four digits of the SSN on each paystub match the name and address and last four digits of the SSN on the account.
- NOTE: The type of PII in individual documents will vary. The important thing is to check at least three (3) different types of PII on each document to validate that the document matches the account.

Document Linking Checklist



The Document Linking Checklist is a tool to help Assistors in checking at least three (3) different types of PII on each document against the PII on the account.

Do not upload the Checklist itself. The checklist is a reference tool to assist in checking PII as each consumer document is uploaded.

NOTE: If an Assistor is not able to match three (3) different types of PII on a document, they should "hold" on uploading that document until they double check that the document matches the particular account.

Document Linking Checklist						
Answer the following questions before linking each document to a consumer's account.						
	Yes	No	N/A			
Does the name on the document, match the name of a consumer listed in the account you are linking to?						
If there is an address listed on the document, does it match the address of the consumer account you are linking to?						
	-		•			
If there is a SSN on the document, do the last four digits match the last four digits of the SSN of a consumer listed in the account you are linking to?						
If there is a DOB on the document, does it match the DOB of a consumer listed in the account you are linking to?						
After reviewing the questions above, have you confirmed you are linking this document to the correct account?						

Be sure to delete the document after it has been uploaded.

Incident Reporting



- If an Assistor suspects there has been a loss or potential loss of PII or PHI, including an unauthorized use or disclosure, he/she must immediately report it to a supervisor.
- Assistor organizations must promptly report to the Marketplace any loss or potential loss of PII or PHI.




Effective Immediately: Assistor organizations must also send an email to NYSOHSecurity@Health.ny.gov to report any loss or potential loss of PII or PHI.

Scenario #1



LaShanna's co-worker, Paul, has locked himself out of his computer and has a client appointment in 5 minutes.

Is it appropriate for Paul to use LaShanna's User ID and password for this one appointment, while the Help Desk is "unlocking" his account?



Authorized Representatives



- Assistors must explain to consumers that the Marketplace takes every precaution to maintain the privacy and security of their information.
- Because of this, Assistors and the Call Center cannot give information out to individuals who have not been designated as an Authorized Representative by the account holder and identity proofed.
- This protects the account holder, and everyone else who is listed on the account from unauthorized access.

Authorized Representatives



How can Assistors help families ahead of time?

- Assistors may explain the process to designate an Authorized Representative to the consumer and remind them that this includes all of their listed household members (including their spouse)
- If appropriate, Assistors can present the "Combined Authorized Representative Designation and Authorized Representative Identity Form" to the consumer at their first appointment. The Assistor may:
 - Help the consumer complete the forms.
 - Schedule another appointment (if needed) to gather identity proofing documents for the Authorized Representative and fax the forms to the Marketplace.
 - advise the consumer on how to fax or mail the documents to the Marketplace themselves (if they don't have the appropriate documents available during their appointment). In this scenario, the Assistor should take the time to review the forms and all of the instructions on the forms with the consumer to ensure that they understand the entire process and what documents will be acceptable.
 - Call the Call Center to find out if the forms have been successfully processed and gain permission to work with the Authorized Representative directly.

Scenario #2



You meet with Mrs. Chan in person and help her create an account and apply for coverage for herself, her spouse and her son. So, Mrs. Chan is the Account Holder for her families health care application.

A few days later, Mr. Chan stops by your office and wants to discuss the pending application. He explains that Mrs. Chan asked him to follow-up.



Sanctions



Individuals who do not comply with Privacy & Security Requirements may be subject to fines and other penalties.

Any person who knowingly and willfully uses or discloses information in violation of section 1411(g) of the Affordable Care Act will be subject to a civil penalty of not more than \$25,000 per person or entity, per use or disclosure, in addition to other penalties that may be prescribed by law.





HIPAA and HITECH Penalties

- The Health and Human Services (HHS) Office for Civil Rights may assess penalties against Covered Entities and Business Associates for failing to appropriately safeguard PHI. Penalties may be assessed per violation.
- Covered entities and individuals who knowingly obtain or disclose PHI may be subject to a fine of up to \$50,000 and up to one (1) year in jail.

Key Points



The Marketplace and its Assistors are subject to privacy and security rules protecting **PII**, in addition to the requirements of HIPAA governing PHI.

PII and PHI must be safeguarded at all times, including:

- Keeping PII and PHI confidential and disclosing it only as necessary to perform Assistor services.
- Using physical, operational, technical and administrative safeguards to protect the security of PII and PHI, including the encryption and secure storage of laptops.
- Never sending PII or PHI by standard e-mail.
- Checking at least there (3) elements of PII in each document against the account before uploading.
- Reporting any potential privacy or security concern promptly.
- Reviewing the security controls that are in place regularly and updating as needed.



Questions?



Recertification Process



- All Assistors who are registered by <u>10/31/2018</u> and/or who were <u>trained in</u>
 <u>September or October of 2018</u> must view all webinars to be recertified.
 - https://info.nystateofhealth.ny.gov/SpringTraining
- Assistors, keep track of the date you watched the live webinar or the video for each of this year's five (5) Recertification Webinars.
- Provide your dates to your supervisor so they can complete the Recertification Report.

Thank you for joining us!





- Please complete the survey
 - Evaluation of Webinar: Privacy and Security
- As always, watch for the video and materials to be posted to: http://info.nystateofhealth.ny.gov/SpringTraining

Next Recertification Training:

Title: Open Enrollment & Renewals

Date: September 26, 2018