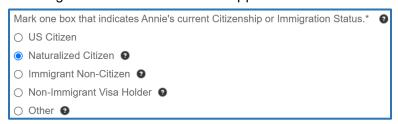
Citizenship and Immigration Documentation Type Dropdown Options and Fields

*Please note, this resource is designed to give examples of the different "Document Types" which are available for selection for individuals marked "Naturalized Citizen," "Immigrant Non-Citizen," or "Non-Immigrant Visa Holder." Assistors can review the document that the consumer is presenting and can compare it to the corresponding example on this resource, to locate the numbers needed and enter them into the selected document's data fields in the consumer's application.

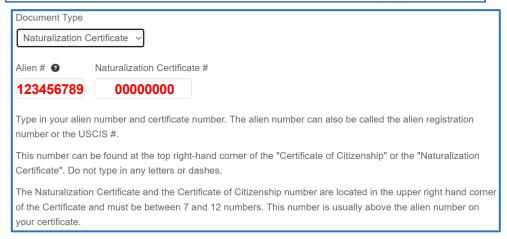
This resource is <u>not</u> to be used to determine what citizenship or immigration status to select for the consumer, or what documents are needed to confirm a consumer's valid citizenship or immigration status.

- Assistors may utilize the <u>Citizenship and Immigration Status Desk Aid for NYSOH Assistors</u> to help determine which citizenship or immigration status to select for a consumer in the first place.
- If documents are requested after an application is submitted please refer to the <u>Documentation List and Resources</u> to determine what documents should be submitted to confirm the individual's citizenship or immigration status selected in the application.









Mark one box that indicates Anna's current Citizenship or Immigration Status.*

US Citizen


Naturalized Citizen

Immigrant Non-Citizen

Non-Immigrant Visa Holder

Other

Document Type	
Select	~
Select	
Naturalization Certificate	
Certificate of Citizenship	






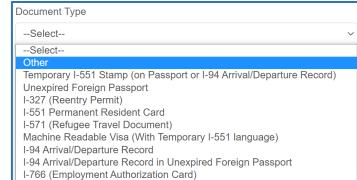
Type in your alien number and certificate number. The alien number can also be called the alien registration number or the USCIS #.

This number can be found at the top right-hand corner of the "Certificate of Citizenship" or the "Naturalization Certificate". Do not type in any letters or dashes.

The Naturalization Certificate and the Certificate of Citizenship number are located in the upper right hand corner of the Certificate and must be between 7 and 12 numbers. This number is usually above the alien number on your certificate.







If an I-94 number is entered the system will auto generate another text box for the consumer's Foreign Passport number.





Mark one box that indicates John's current Citizenship or Immigration Status.*

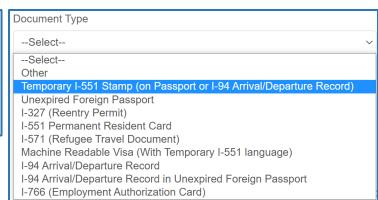
US Citizen

Naturalized Citizen

Immigrant Non-Citizen

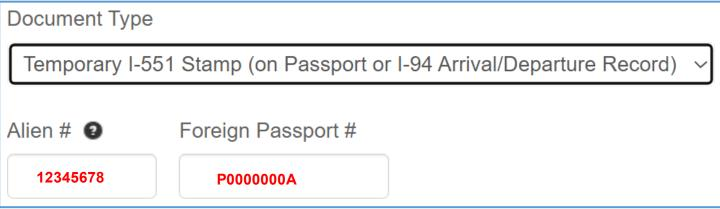
Non-Immigrant Visa Holder

Other









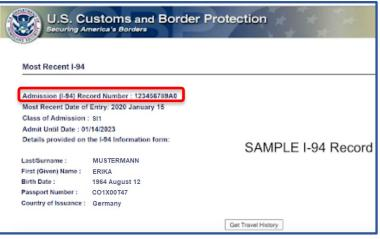


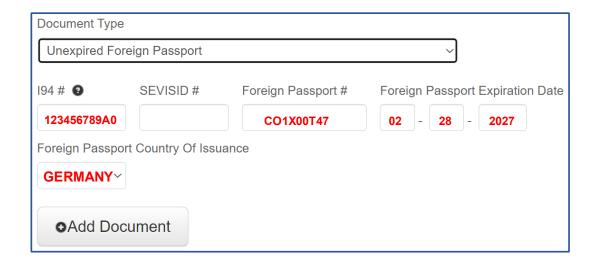


To increase the likelihood of systematic verification of immigration status, Assistors should advise consumers to look up and enter their I-94 Arrival/Departure Number by using the link below, and then and add it in the I-94# field:

https://i94.cbp.dhs.gov/194/#/home







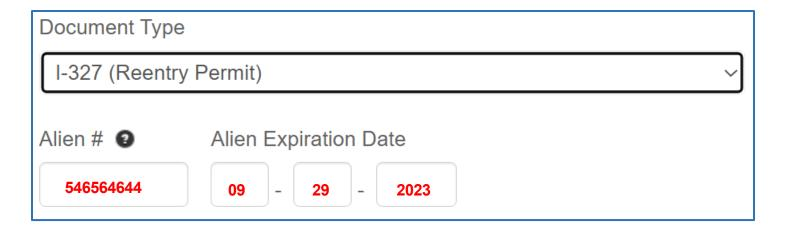


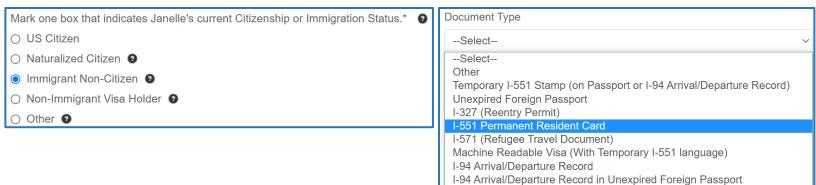








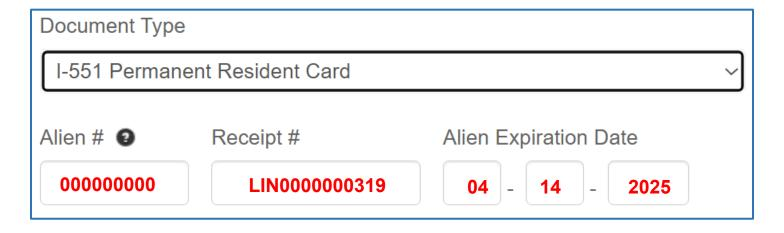


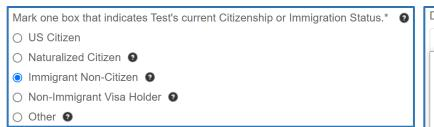






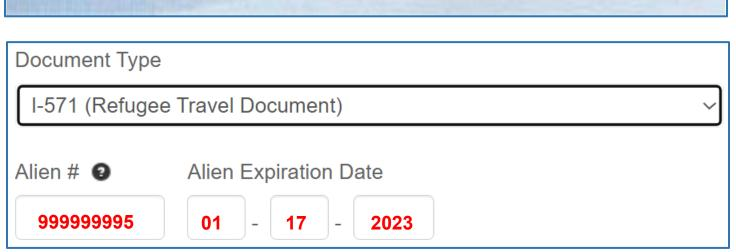
I-766 (Employment Authorization Card)



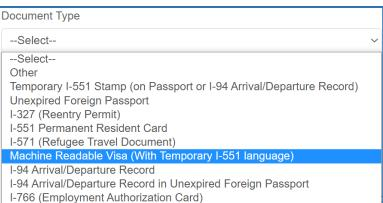






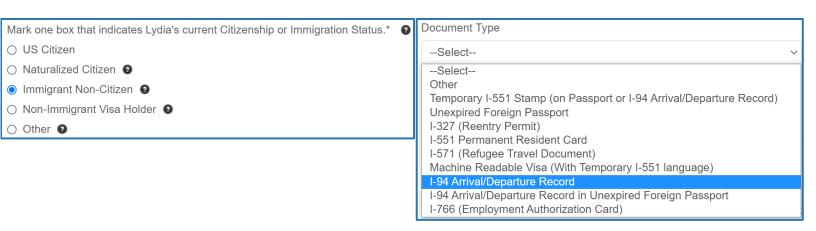








Document Type				
Machine Read	dable Visa (With Te	mporary I-551 language)		
Alien # 2 Visa #		Foreign Passport #	Foreign Passport Expiration Date	
00000473	0000000	555123ABC12		
Foreign Passpo UNITED K ~	rt Country Of Issua	nnce		

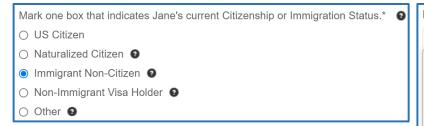






Document Type			
I-94 Arrival/Dep	arture Record		~
194# 2	SEVISID#	I94 Expiration Date	
69000888062		10 - 10 - 2022	

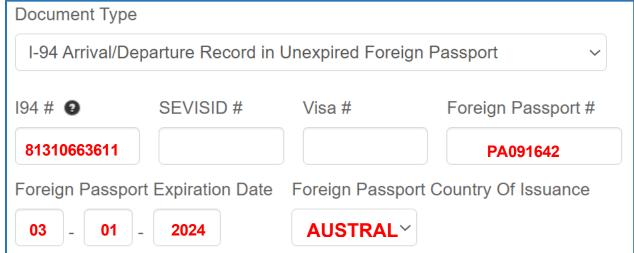


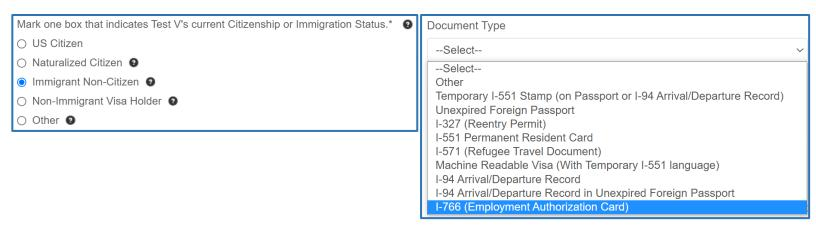


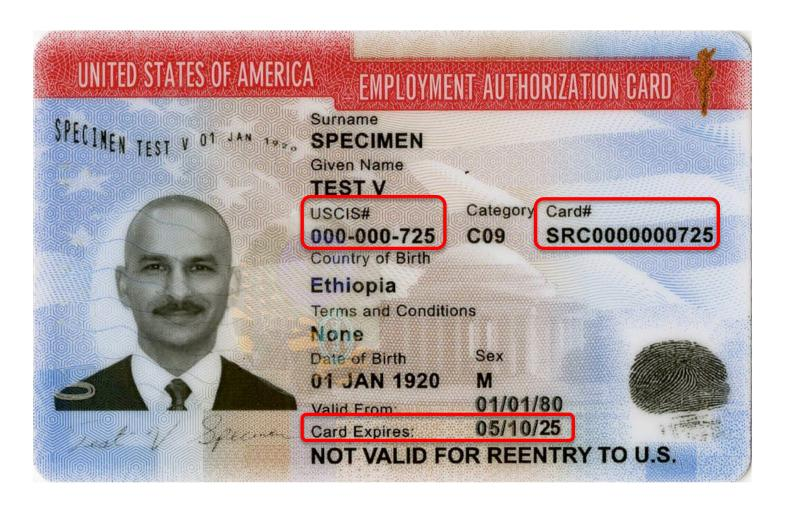


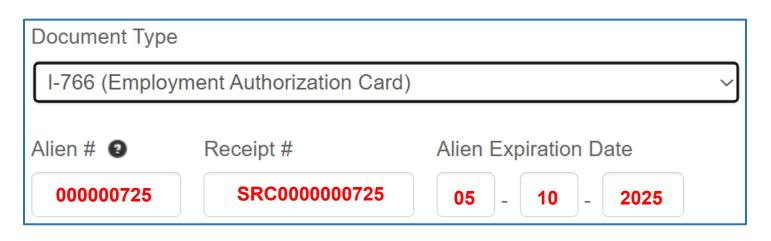




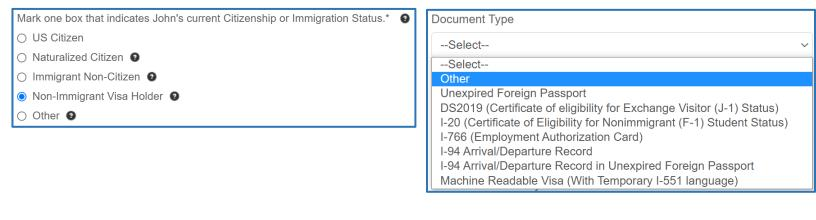




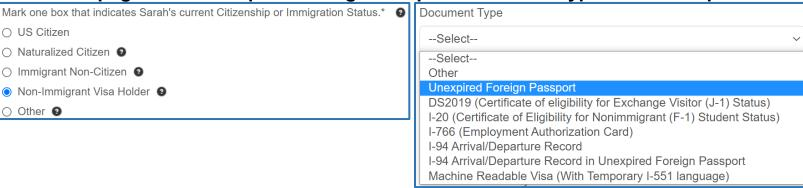


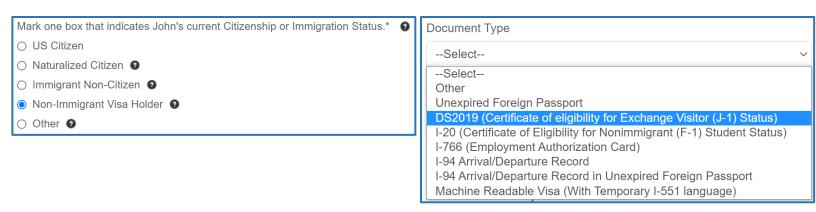


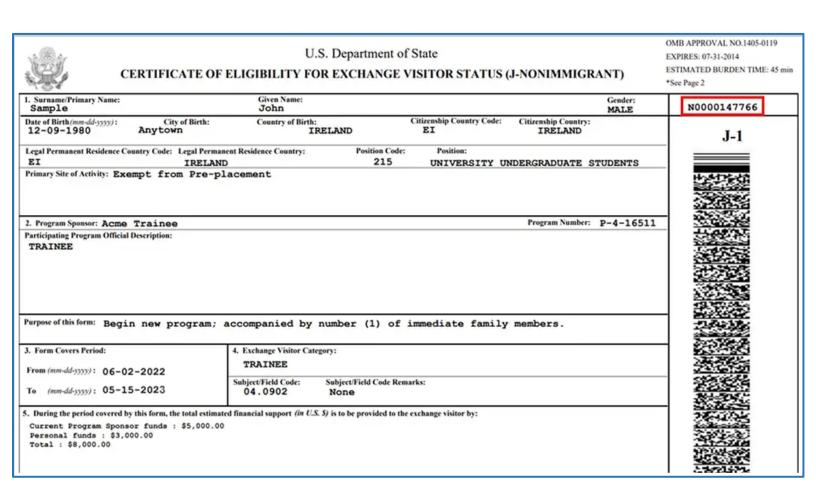
See page 3 for "Other" document type fields example.



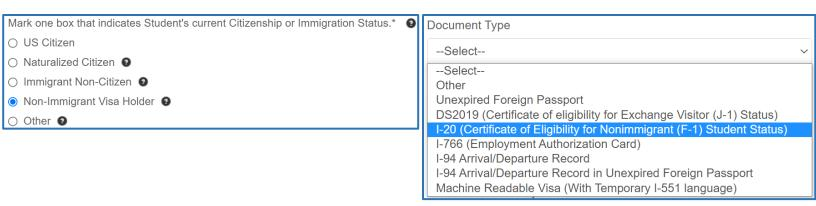
See page 5 for "Unexpired Foreign Passport" document type fields example.




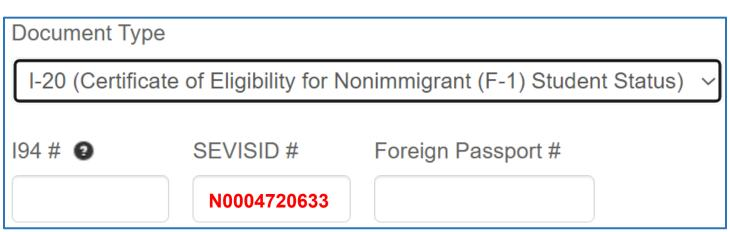




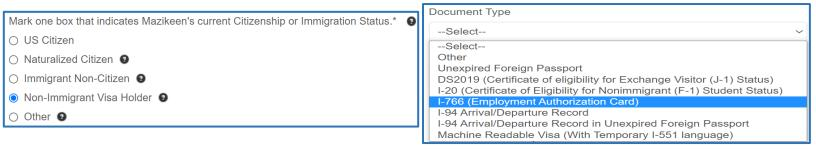
Document Type	Э			
DS2019 (Certificate of eligibility for Exchange Visitor (J-1) Status)				
194# 2	SEVISID # N0000147766	Foreign Passport #		



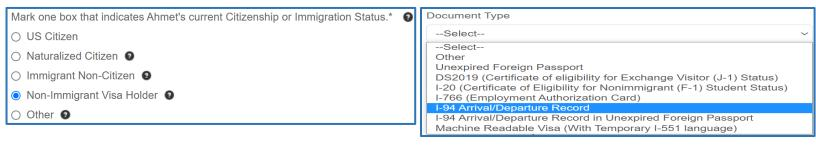




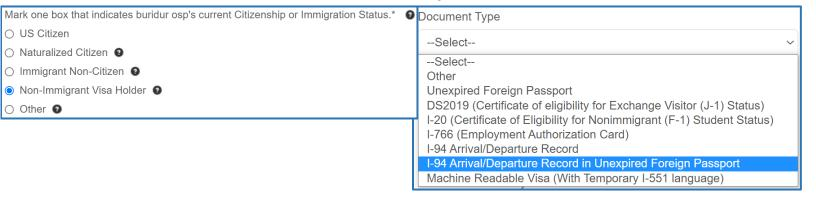
See page 12 for "1-766 (Employment Authorization Card)" document type fields example.



See page 10 for "I-94 Arrival/Departure Record" document type fields example.



See page 11 for "I-94 Arrival/Departure Record in Unexpired Foreign Passport" document type fields example.



Please see page 9 for "Machine Readable Visa (with Temporary I-551 language)" document type fields example

